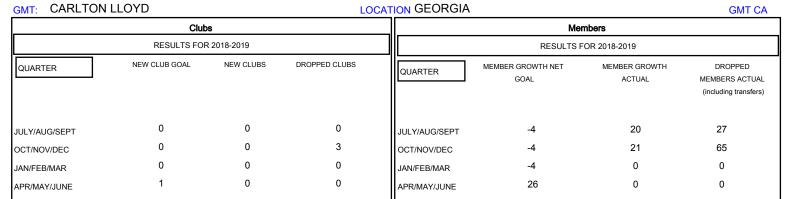
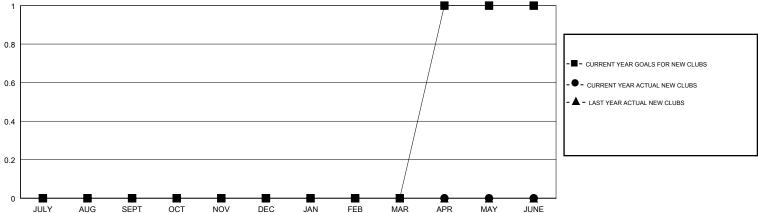


MONTHLY MEMBERSHIP PROGRESS REPORT

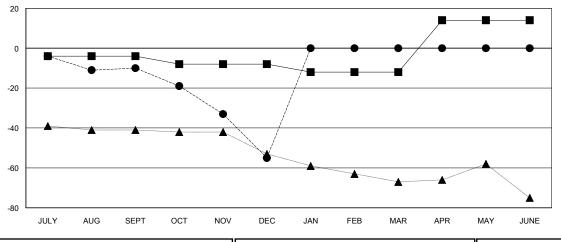
Results as of: 12/31/2018 District 18 L



GOALS AND ACTUAL NEW CLUBS CUMULATIVE



GOALS AND ACTUAL MEMBERS CUMULATIVE



| -■- MEMBER GROWTH NET GOAL |
|-----------------------------------|
| - ● - MEMBER GROWTH ACTUAL |
| - ▲ - LAST YEAR MEMBERSHIP ACTUAL |
| |
| |
| |

794 (64.98%) 428 (35.02%)

| DROPPED CLUBS: 3 | |
|------------------|----|
| DROPPED MEMBERS | |
| DECEASED | 11 |
| CLUB CANCELLED | 11 |
| OTHER | 70 |
| TOTAL | 92 |

| 19 CLUBS OF 48 ADDED 1 OR MORE NEW MEMBERS | GENDER DISTRIBUTION | |
|--|---------------------------------------|------------|
| HEW MEMBERS | MALE | 794 (64.98 |
| | FEMALE | 428 (35.02 |
| | Women Percentage Fiscal Year Goal: 7% | |
| | 1 | |

| | TOTAL FAMILY UNIT MEMBERS 2 | 205 |
|---------------------------|-----------------------------|-----|
| CLICK HERE FOR CUMULATIVE | | |
| MEMBERSHIP DATA | | |
| | FAMILY MEMBERS PAYING HALF | 106 |
| | DUES | |
| | | |